The Diversity, Equity, & Inclusion Issue





and inclusive learning environments, whether teaching online or face-to-face. After listening to and working to support several diverse campus communities, I offer the following resources as a way to support and encourage continued campus conversations about inclusivity.

From Every Learner Everywhere, whose "mission is to help institutions use new technology to innovate teaching and learning, with the ultimate goal of improving student outcomes for Black, Latino, and Indigenous students, povertyaffected students, and first-generation students":

Listening is an important aspect of developing and maintaining diverse, equitable,

(25 pages) "provides an overview of key terms (i.e., diversity, equity, and inclusion), challenges (i.e., academic, financial, and socio-emotional), and approaches (i.e., culturally responsive teaching, trauma-informed teaching, and universal design for learning, or UDL) that are integral to caring for students. This resource [gives] historical context and empirical

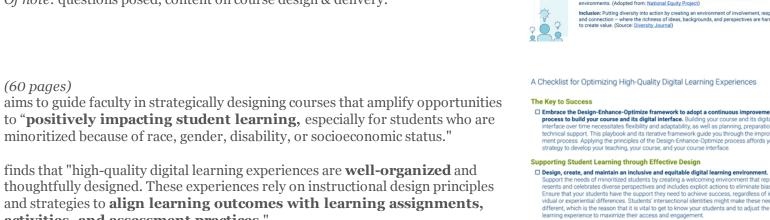
Of note: questions posed, content on course design & delivery.

to "positively impacting student learning, especially for students who are minoritized because of race, gender, disability, or socioeconomic status."

(60 pages)

and strategies to align learning outcomes with learning assignments, activities, and assessment practices." *Of note:* graphics and thought bubbles from students.

Community of Inquiry COGNITIVE PRESENCE PRESENCE

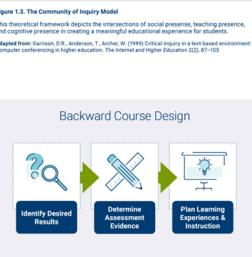


☐ Design, create, and maintain an inclusive and equitable digital learning enviro Strive for alignment between learning outcomes, learning experiences, assessment practices, and technology integration. Allow the learning outcomes to drive the design of course, incorporate technology, center diverse student feedback, and design synchronous a asynchronous learning experiences in ways that allow your students to effectively meet the outcomes. To do so, repeatedly reflect: "How do I maximize the opportunities available to m students to meet course learning outcomes in the digital environment?"

It is so important to get feedback (and listen to it) coming from your students. My favorite classes have always been the one where my professors are always allowing us to give our opinion projects, assignments, test dates, etc., and they are more understanding. nts. My favorite classes have always been the ones Venus Rodriguez Every Learner Everywhere Student Fellow To ensure learning goals drive the design of your course, align learning goals with activities and assessment. Note the interrelationship between learning objectives activities, and assessment. Adjusting one of these components will require adjust the other two components to preserve alignment.




oure 1.5. Principles of Backward Course Design



· Nurturing the class climate/culture · Coaching students through learning activities Making sure social interactions enhance their learning Social Presence - opportunities to be "real people" · Opportunities to project their personality to the community Outlets for creating social cohesion to reinforce learning · Various avenues for idea exchange and building knowledge together · Opportunities for students to ask and answer one another's questions Integration of course concepts by helping students connect ideas, exploration with information exchange, and resolution by applying

STUDENT VOICES The part about internet [access] is crucial. Some programs were too powerful for my computer, and I had to use my university library. Some students will have to deal with slow internet, as well as technology that is not ideal for newer, more sophisticated programs. And not every student has a work environmen where they can focus easily and is not noisy like they would have in a classroom.

(COACHes) hosts live online seminar



can set up and use Draft Coach.

Read More

ment describing steps you will take to meet your goals.

be your goals for Calculus and your motivations for each goal. End with a brie

Read More

discussed at this talk. Key points of the session were...

DEI Enhancement Opportunities:

sessions called Friday SLO (Student Learning Outcome) Talks. Friday, November 3, the group's online seminar topic was about Grand Challenges in the age of AI (Artificial Intelligence). Brenda and Heather both attended this session and are excited to share the information

Using AI To Improve Accessible Language

Turnitin Tip: Draft Coach Can Help Students turnitin Whether a research paper or short-answer assignment, students can ensure their work is original before they hand it in. They can get immediate feedback for

TLPEC Presents TLPEC Presents TURNITIN **DRAFT COACH**


citations, grammar, and text matches with Turnitin's databases while writing in Word on the web. View the two-part video tutorial series (below) on how students





Canvas Course Design: Accessibility Tips





I. USE HEADINGS

THIS IS A FIRST-LEVEL HEAD

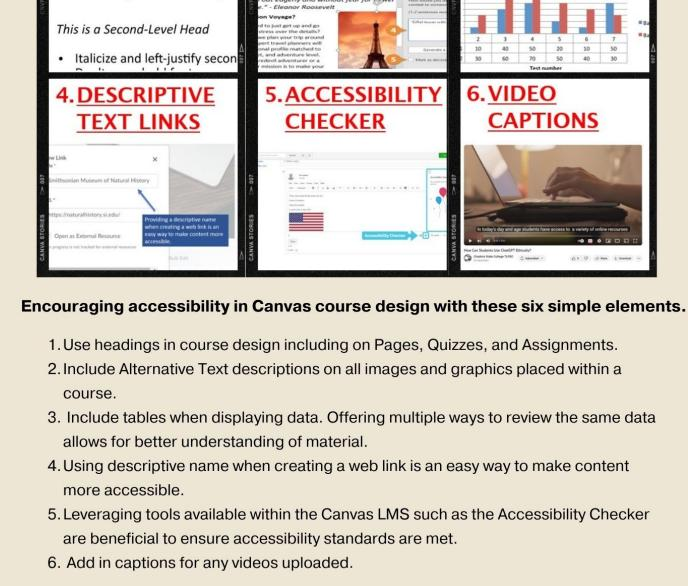
· Don't use a bold font. Don't begin the manuscript

CANVAS FOR READABIL!

A MINI CODING LESSON

More Information

· Place first-level heads in all of



ACCESSIBILITY

2. ALT TEXT FOR

IMAGES

3. USE TABLES

FOR DATA

Chart with Data Table

Readability: A Mini Coding Lesson **TLPEC Presents** With text-heavy content, faculty may consider altering the width of the text on the screen to increase readability. **FORMATTING TEXT IN** Diversity Equity

9 WAYS TO BE MORE INCLUSIVE



6. BEWARE "IMPERCEPTIBLE" You may be leaning away from students who are different from you.

Formatting Text in Canvas for

Read More

5. DON'T FORGET GENDER. When working toward inclusivity, remember that gender and sexual orientation are all important factors. Source: "Are Your Diversity Strategies Missing the Mark? 9 Ways to Get it Right" by Hedreich Nichols Why the Bee?

community can be a great way to

know your students' lives better.

Embracing the new and different is

not always easy. If you can be okay

4. GET COMFORTABLE BEING

with that, you'll learn faster.

UNCOMFORTABLE.

Specialists what the bee symbolized to them.

I think the first thing that comes

to my mind when thinking of a

teamwork. That is what we are

ability to help others through a

bee motif is cooperation and

striving for in our work—the

developed, thoughtful, and

interconnected environment.

For more great resources

check out

TLPEC Recommended Reading

- Ronda Bokelman **Rachel Cannon**
- them navigate that process. 8. EMBRACE THE ELEPHANT IN THE ROOM. Rather than avoiding difficult or

awkward topics, discuss them openly

We all have biases. The better you

get at identifying and correcting

yours, the more you'll grow.

and respectfully.

9. IDENTIFY AND FIGHT BIAS.

The Teaching, Learning, and Professional Education Center's mascot is a honeybee. We asked the TLPEC Student Curriculum

Aubree Quast

I think the bee as our logo has many

different meanings. To me, the bee

shows us all busy at work. Down in

the TLPEC office there is always a

project happening. Often times all

the different members of our team

are working on different projects.

The bee though also shows the

although we are all working on

different projects, most overlap in

the end. We also are always willing

amount of time, just like us here at

to lend a hand or thought to each other. Bees are hard workers and

get a lot of stuff done in a short

IN CANVAS

The Canvas LMS has built in

software Easter eggs. These

set of commands. There are

the LMS. Watch the linked

video to learn more.

are secret responses that occur

as a result of an undocumented

three hidden games built within

TLPEC.

teamwork aspect of TLPEC,

pedagogy, our adaptability ensures we meet the evolving needs of our academic community. The beehive symbolizes a place of buzzing activity, cooperation, and support. Our bee mascot not only represents our industrious nature but also **HIDDEN FUN**

makes TLPEC more approachable and relatable. It's a symbol of

positivity, inviting faculty and students to engage with us,

confident that, like bees, we are

you see our little bee mascot,

collaborative, adaptable, and

working for the greater good of the

remember it's not just about being

integral to the educational journey

of every individual on campus. At

busy; it's about being impactful,

entire college community. Next time

At the Teaching, Learning, and

Professional Education Center

(TLPEC), we've embraced the small

yet mighty honeybee as our mascot.

organization, reflect how the TLPEC

team collaborates with faculty and students. We strive to create a well-

structured learning environment,

much like a well-coordinated hive of

bees. In the ever-changing landscape

of education, our center—much like

assisting in the transition to a new

the bees' hive—adapts to its environment and evolves. From

learning management system (Canvas) to hosting New Faculty Orientations and enhancing teaching

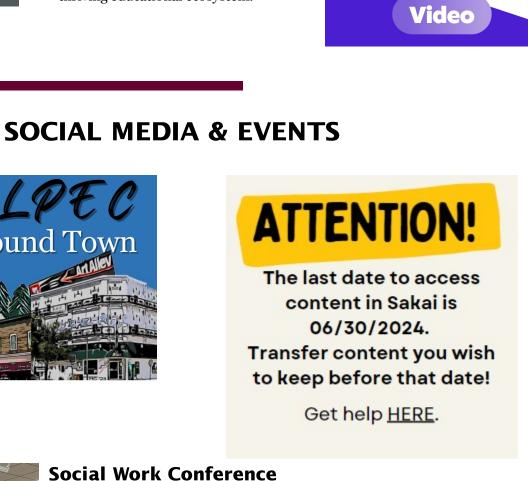
Bees, known for their incredible

teamwork and meticulous



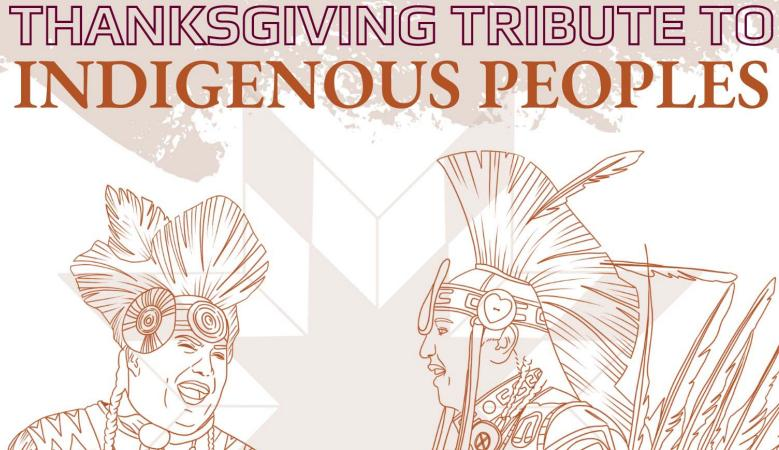
Relations)

CHADRON STATE COLLEGE'S



Assistant Professor of Social Work, Adrianna Calle, jumps to avoid apprehension while role playing for a Social Work simulation. Calle is part of the 2023-2024 New Faculty Orientation (NFO) cohort. NFO is coordinated by Brenda Lanphear, Instructional Technology &

Design Specialist. TLPEC Instructional Resources Coordinator, Heather Crofutt, also assisted as a volunteer in the Social Work simulation. To read more about the great work the Social Work program is doing click here. (Photo courtesy of Tena Cook, Media



Singers, Dancers, and Drum Group Student Art Exhibit & Hoop Dancing

Ledger Art Demonstration by Evans Flammond, Sr.

How Does Chadron State College Define Diversity?

Hand Games Demonstrations

10AM-2PM

STUDENT CENTER Festivities to Include: **NOVEMBER** Performances by Lakota Tech Students

spiritual traditions, work experience, language skills, geographic location, and family status. Put simply, diversity refers to all the characteristics that make individuals different from each other, and in its most basic form, refers to heterogeneity. Read More

Diversity refers to all the ways in which people differ, including primary characteristics, such as age, race, gender, ethnicity, mental and physical abilities, and sexual orientation; and secondary characteristics such as education, income, religion and



308-432-7068

FOLLOW US