

Office of Career and Academic Planning Services 1000 Main Street Chadron, Nebraska 69337-2690 308-432-6388 • 308-432-6439 FAX www.csc.edu/careerservices

# PLACEMENT REPORT

2015 - 2016

Each year the Office of Career and Academic Planning Services produces a report about the previous year's graduates. This report covers graduates that received Bachelor's or Master's degrees. This information is intended to assist currently enrolled and prospective students in selecting academic majors and making career decisions.

Information was collected through the use of surveys sent to graduates in May and October. An electronic survey was also available and noted in the mailing. This report represents 27% of Bachelor degree graduates, and 38% of Master degree graduates.

A list of the specific job titles, employers and employment locations of these graduates is available from the Office of Career and Academic Planning Services.

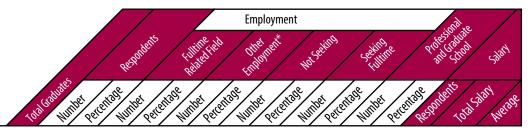
Of the Undergraduate degree respondents, 63% report working in a related field, and 16% report attending graduate school. Of the Graduate degree respondents, 84% report working in a related field, and no respondence report attending additional post graduate school.



Compiled by Office of Career and Academic Planning Services, Janet Hartman, Office Assistant, Malinda Linegar, Director, Institutional Research and Heather Crofutt, Institutional Research, IT Specialist

# **Status of 2015 - 16 Bachelor's Degree Graduates**

\* "other employment" includes part time and seasonal employment out of related field and full-time employment not in desired field.



## School of Business, Entrepreneurship, Applied and Mathematical Sciences and Sciences

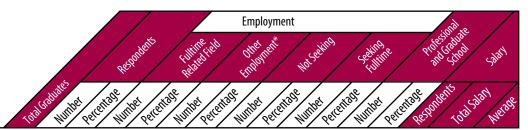
Total	159	42	26%	26	62%	9	21%	6	14%	28	\$1,232,393	\$44,014
Social Science 7-12	1		0%									
Rangeland Management	23	6	26%	5	83%	1	17%		0%		2 \$65,000	\$32,500
Physical Sciences	2	1	50%	1	100%		0%		0%	1	\$38,084	\$38,084
Mathematics 6-12	2	1	50%		0%	1	100%		0%			
Mathematics	3	2	67%	2	100%		0%		0%		2 \$61,649	\$30,825
Health Sciences	3		0%									
General Business	6	1	17%	1	100%		0%		0%	1	\$16,000	\$16,000
FCS 6-12	1		0%									
Family and Consumer Sciences	8	2	25%	1	50%	1	50%		0%	1	\$24,000	\$24,000
Business Administration	91	23	25%	15	65%	5	22%	2	9%	19	\$975,660	\$51,351
Biology 7-12	1		0%									
Biology	17	6	35%	1	17%	1	17%	4	67%	2	\$52,000	\$26,000
Basic Business Educ 6-12	1		0%									

# School of Education, Human Performance, Counseling, Psychology and Social Work

Curr & Instruct Spec Ed K-12	1	1	100%	1	100%		0%		0%	1	\$40,000	\$40,000
Elementary Educ K-8	43	15	35%	15	100%		0%		0%	7	\$240,500	\$34,357
English Language Arts 6-12	1		0%									
Health & Phys Educ PK-12	3		0%									
Mathematics 6-12	1	1	100%	1	100%		0%		0%	1	\$34,200	\$34,200
Middle Grades 4-9	4	1	25%	1	100%		0%		0%		1 \$33,000	\$33,000
Mild/Moderate Disab K-12	4	1	25%	1	100%		0%		0%	1	\$43,500	\$43,500
Psychological Sciences	27	9	33%	2	22%		0%	7	78%	2	\$42,000	\$21,000
Social Work	7		0%									
Special Education K-12	3	1	33%	1	100%		0%		0%	1	\$38,000	\$38,000
Sports and Recreation Mgmt	19	2	11%		0%	1	50%	1	50%			
Total	113	31	27%	22	71%	1	3%	8	26%	14	\$471,200	\$33,657

# **Status of 2015 - 16 Bachelor's Degree Graduates**

\* "other employment" includes part time and seasonal employment out of related field and full-time employment not in desired field.



#### **School of Liberal Arts**

Art	3	1	33%	1	100%		0%	0%	
Art K-12	2	1	50%	1	100%		0%	0% 1	\$33,300 \$33,300
Communication Arts	11	3	27%	1	33%	2	67%	0%	1 \$18,000 \$18,000
English 7-12	1		0%						
English Language Arts 6-12	1	1 .	100%	1	100%		0%	0% 1	\$39,000 \$39,000
History	9	1	11%		0%	1	100%	0%	1 \$31,000 \$31,000
Justice Studies: Criminal Just	13	5	38%	4	80%		0%	1 20% 4	\$128,000 \$32,000
Justice Studies: Legal Studies	3	1	33%	1	100%		0%	0% 1	\$18,000 \$18,000
Language Arts 7-12	1	1 '	100%	1	100%		0%	0%	1 \$34,000 \$34,000
Library Media Spec K-12	1	1 .	100%	1	100%		0%	0% 1	\$40,000 \$40,000
Literature	6		0%						
Music	3		0%						
Music K-12	2	2	100%	1	50%	1	50%	0% 2	\$70,600 \$35,300
Theatre	5	2	40%		0%	2	100%	0% 1	\$30,000 \$30,000
Total	61	19	31%	12	63%	6	32%	1 5% 14	\$441,900 \$31,564

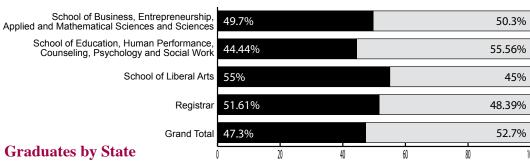
## Graduate

Business Administration MBA	64	23	36%	17	74%	6	26%	17 \$1,183,400	\$69,612
Clinical Mental Health Counsel	11	4	36%	4	100%		0%	4 \$143,200	\$35,800
Curr & Instr Reading Spec PK12	1		0%						
Curr & Instruct Spec Ed K-12	7		0%						
Curriculum and Instruct Elem	8	3	38%	3	100%		0%		
Curriculum and Instruction Sec	11	6	55%	6	100%		0%	4 \$187,275	\$46,819
Educational Administration	21	9	43%	7	78%	2	22%	7 \$365,390	\$52,199
History MAE	2	1	50%	1	100%		0%		
Organizational Management	34	14	41%	11	79%	3	21%	10 \$465,400	\$46,540
School Counseling	12	3	25%	3	100%		0%	1 \$56,000	\$56,000
Science/Mathematics	7	4	57%	4	100%		0%	3 \$108,000	\$36,000
Total	178	67	38%	56	84%	11	16%	46 \$2,508,665	\$54,536

## Records

Interdisciplinary Studies	33	6	18%	2	33%	3	50%	1	17%	6	\$213,100	\$35,516.67
Technical Occupations	6	3	50%	2	67%	1	33%		0%	3	\$121,000	\$40,333.33
Total	39	9	23%	4	44%	4	44%	1	11%	9	\$334,100	\$37,122.22





#### **Locations of 2015 - 16 Graduates by State**

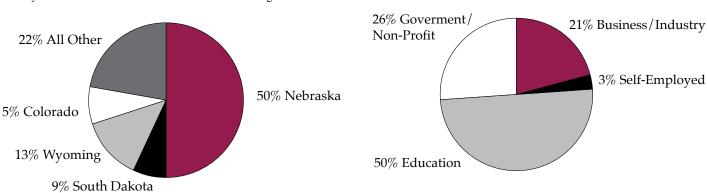
(Including Graduate or Professional Schools) All other states include:

Alabama Louisiana Ohio Oklahoma Arizona Massachusetts California Michigan Oregon Pennsylvania Florida Minnesota Idaho Montana Texas Illinois Nevada Utah Iowa North Carolina Virginia Kentucky North Dakota Washington



In-State

Out-State



## **Companies Hiring 2015-2016 Graduates**

360YieldCenter, ADTRAN, Alliance One Inc., American Seating Company, Arnold Exchange, Bank of the West, Banner Health, Bayard Police Department, Bedrock Training Solutions, BEK Consulting LLC, Bluegrass.org, Bosselman Enterprises, Buckle, Bureau of Land Management, CAPWN, Chadron Community Hospital, Chadron Community Hospital/Prairie Pines Lodge, Chadron Police Department, CHS Midwest Cooperatives, Cisco Systems, Inc., City of Chadron, City of Rapid City, Community Connections, Counseling and Play Therapy Center, Dawes/Sioux County, Denver OUtlaws, Devlin Consulting, Enterprise Bank, FirstScan, LLC, Florida Keys Electric Cooperative, Gardner, Loutzenhiser & Ryon P.C., Great Western Bank, H&R Block, Harker Mellinger LLC, Herbert Doby, Hibbett Sports, Hublot of America, Manifold Services, Medtronic, National Security Technologies, Natural Resource Conservation Service, NCAP, Nebraska Families Collaborative, Nebraska Harvestore, Nebraska Public Power District, Nebraskaland National Bank, North Platte Union Pacific Employees Credit Union, NTT Security, Outlaw Printers, Panhandle Health Group, Panhandle Vet Clinic, Peak Wellness Center, Pennington County, Perkin Elmer Inc., Perkins County Health Services, Perrin Manufacturing, Rapid City Regional Hospital, Regional West Medical Center, Rosebud Wood Products, Sandhills State Bank, Self Employed Assessment Writer, Self Employed Rancher, Shawn White Ranch, ShelterCare, South Dakota Department of Criminal Investigation, State of Nebraska, State of Nebraska – DHHS, State of South Dakota, State of Wyoming, Study.com, Sunburst Mental Health, Target, The Clorox Company, Total Wellness, US Army Corps of Engineers, USDA Forest, Walt Disney World, Weisshaar & Associates, LLC, West Central Nebraska Development District, Western Community Health Resources, Western Security Bank and Wyoming Department of Revenue

#### **Educational Institutions Hiring 2015-2016 Graduates**

A.B. McDonald Elementary School, Alta Loma Elementary School, Banner County Public Schools, Campbell County School District, Chadron Public Schools, Chadron State College, Columbus Public Schools – West Park Elementary, Creek Valley Middle School, Daytona State College, Evanston High School, Faith School, Fremont County School District #1, Gering Public Schools, Grafton Public School District #3, Hayes Center Public Schools, Hemingford Public Schools, Hershey Public Schools, Hope Montessori Academy, Kelly Walsh High School, Kinsey Elementary School, Laramie County Community College, Laramie County School District #1, Maxwell Public Schools, McCook Senior High, Meeker High School, Montgomery County Community College, Morrill Elementary, Mountain Home High School, Mullen Public Schools, North Platte Catholic Schools, North Platte Public School District, Northern Oklahoma College, Ogallala Public Schools, Ogalala Lakota County Schools, Omaha Public Schools, Platte County School District #1, Red Cloud Indian School, Riverside Public School, Scottsbluff Public Schools, Sheridan County School District 2, Sidney Public Schools, Sinclair Community College, Southwest Schools, St. George's International School, State of Wyoming, ETS, Sutherland Public School, Sweetwater County School District #1, University of Texas Austin, Western Nebraska Community College, Western Wyoming Community College, Weston County School District #1, Westside Community School, Wynot Public Schools and Yuma School District

#### **Graduate & Professional Schools Attended by 2015-2016 Graduates**

Arcadia University, Chadron State College, Grand Canyon University, Michigan State University, Nebraska Methodist College, Northeast Community College, Our Lady of the Lakes University, Regis University, Rocky Mountain University of Health Professions, University of Nebraska – Kearney, University of Nebraska – Lincoln, University of Nebraska Medical Center, University of Nevada Las Vegas, University of Wyoming and Washington State University College of Veterinary Medicine